

# FINAL BONDE STATE OF THE STATE

# WE DON'T JUST BUILD RESURFACERS, WE BUILD RELATIONSHIPS

Located in Osterfarnebo, Sweden, Zamboni Europe provides sales, service, training and factory-direct technical support for Zamboni ice resurfacing equipment and related accessories. As the European corporate headquarters of the Zamboni Company, authentic parts are locally stocked and our factory service vans are outfitted to perform onsite maintenance across the entire country.

ZAMBONI IS THE CLEAR CHOICE.







### INDUSTRY LEADING CAPACITIES

### LEADING EDGE AUTOMATION DRIVEN BY DESIGN

### **Standard for Both:**

- ✓ Auto Ice System with Programmed Resurfacing Processes
- ✓ Dynamic Stability and Traction Control
- ✓ Electric Wheel Motors
- ✓ On-Dash Digital System Performance Display
- ✓ Power Brush<sup>™</sup> Board Brush System
- ✓ Presets for Ice Maintenance, Hockey and Bandy
- ✓ Tire Wash System and Studded Tires

### **Available for Both:**

- + Auger Washout System
- + Auto Towel Bar Lifts When Water is Turned Off
- + Custom Cab
- + Front Camera
- + Joystick with 6 Functions and Ergonomic Grip
- + Larger Conditioner for 243.8 cm Blade
- + Machine Mounted Euro Edger™
- + Multifunction 12 inch Touch Screen, with Integrated Camera Option
- + Level-Ice® Laser System
- + Zamboni Connect™

		<b>EE</b>	*	<b>ゟ</b> **	$\longleftrightarrow$
Specifications	Ice Surface	Battery	Compacted Snow	Ice Making Water	Blade Length
MODEL 712	7000 m <sup>2</sup>	✓ 625 Ah Lead Acid	5.13 m <sup>3</sup>	1650 L	243.8 cm
MODEL 612	1800 m²	+ 775/840 Ah Lead Acid + 210/310 Ah Lithium-ion	4 m³	✓ 850 L + 1000 L	<ul><li>✓ 220 cm</li><li>+ 243.8 cm</li></ul>





### RESURFACE, RECHARGE, REPEAT...

## PROVEN ELECTRIC PERFORMANCE

### Standard for Both:

- ✓ Aluminum Alloy Wheels
- ✓ Brushless AC Motors
- ✓ On-Dash Diagnostics
- ✓ Rugged Dana Spicer® Axles
- ✓ Variable Speed Electric Hydraulic Pump Motor

### Available for Both:

- + Advanced Water System
- + Auto Snow Breaker
- + FastICE® System
- + Level-Ice® Laser System
- + Tire Wash System
- + Power Brush™ System
- + Zamboni Connect™















ZAMBON





**Specifications** 

**Ice Surface** 

**Battery** 

**Compacted Snow** 

**Ice Making Water** 

**Blade Length** 

**MODEL 552AC** 

1800 m<sup>2</sup>

✓ 630 Ah Lead Acid
 + 720 / 840 Ah Lead Acid
 + 210 Ah / 315 Ah Lithium-ion

3.54 m<sup>3</sup>

738 L

195.6 cm







# ALL IT LEAVES BEHIND IS PERFECT

### Standard:

- ✓ Brushless AC Motors
- ✓ Electric Water Level Gauge
- ✓ On-Dash Diagnostics
- ✓ Dana Spicer® Axles
- ✓ Power Brush<sup>™</sup> Board Brush System

### Available:

- + Advanced Water System
- + Backup Alarm
- + FastICE® System
- + Level-Ice® Laser System
- + Snow Tank Light
- + Tire Wash System
- + Zamboni Connect™

### INDUSTRIAL STRENGTH ELECTRIC POWER

### Standard:

- ✓ Lithium-ion battery
- ✓ PMAC Motor
- ✓ SEVCON® Gen4 Controls
- ✓ On-Dash Diagnostics
- ✓ Dana Spicer® Axles

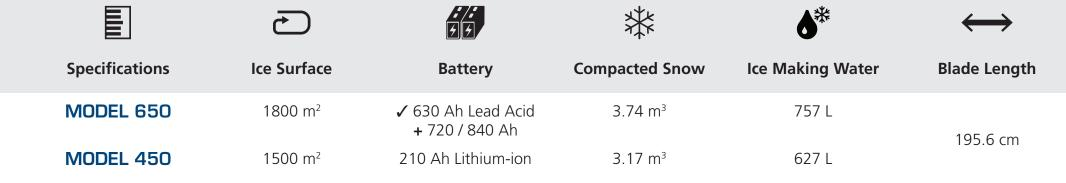
### Available:

- + Auto Snow Breaker
- + Backup Alarm
- + Level-Ice® Laser System
- + Side Snow Tank Dump
- + Tire Wash System
- + Zamboni Connect™

















### **INDUSTRY LEADING CAPACITIES**

### Standard:

- ✓ Diesel Fuel Tank 100.7 L
- ✓ Galvanized IMW Tank
- ✓ Multi-Function Display
- ✓ On-Dash Diagnostics
- ✓ Turbo Charged Inter Cooler Engine

### Available:

- + Advanced Water System
- + Blade Changing Assistant
- + Auto Snow Breaker
- + Cab Enclosure
- + Hydraulic Oil Cooler Kit
- + Level-Ice® Laser System
- + Power Brush™ System
- + Tire Wash System
- + Towel Lift

### **UNCOMPROMISED POWER AND EFFICIENCY**

### Standard:

- ✓ Catalytic Converter
- ✓ CAN Bus System
- ✓ Fuel: Gasoline, Propane
- ✓ Multi-Function Display
- ✓ Dana Spicer® Axles

### Available:

- + Advanced Water System
- + Auto Snow Breaker
- + Backup Alarm
- + Cab Enclosure
- + FastICE® System
- + Fuel: CNG
- + Level-Ice® Laser System
- + Power Brush™ System
- + Zamboni Connect™



























Specifications	
MODEL 710	
MODEL 526	



ce Surface	
7000 m <sup>2</sup>	
1800 m <sup>2</sup>	



Compacted	l Snow



Ice Making Water	Blade Length		
1514 L	243.8 cm		

✓ Gas / Propane + CNG

**Fuel Type** 

Diesel

3.54 m<sup>3</sup>

4.53 m<sup>3</sup>

727 L

195.6 cm









### **PERFORMANCE FOR FULL-SIZED SURFACES**


### **SMALL SURFACES DESERVE EXCEPTIONAL ICE**

### **Standard for Both:**

- ✓ Designed to easily adapt to a variety of tractors
- ✓ Precision Chain Conveyor can Completely Fill Tank
- ✓ Blade Holder Tapered Upward to feather away edge marks between resurfacing laps
- ✓ Conveyor Safety Guards
- ✓ Easy Blade Adjustment for Leveling and Depth of Cut
   ✓ High Quality Premium Automotive Paint
- ✓ Operator Accessible Adjustment Controls
  ✓ Poly Ice Making Water Tank
- ✓ Rear Access to Blade Facilitates Quick and Easy Changing
- ✓ Sealed Bearings

	$\overline{\mathcal{L}}$		*	<b>ゟ</b> **	$\longleftrightarrow$
Specifications	Ice Surface	Weight	Compacted Snow	Ice Making Water	Blade Length
MODEL 200	1500 m <sup>2</sup>	567 kg	1.42 m³	424 L	195.6 cm
MODEL 100	450 m²	272.2 kg	0.283 m³	75.7 L	122 cm







### **Exceptional Accuracy**

Laser and receiver units work together to provide an accurate reference point to within a half millimeter, allowing the ice to be built to an even and optimal height and dramatically reducing ice maintenance needs.



# Automatic Blade Adjustment

Programmed settings maintain a minimum and maximum cut standard which can be controlled by one user, allowing a consistent resurfacing from the entire ice maintenance team.



### Efficiencies Deliver Savings

Reduced wear on the ice resurfacer and extended blade life. Significant savings from reduced energy and water consumption, less labor, and more ice time to sell.



# Save Time and Resources

Less gases trapped in the ice minimizes the need for temperature adjustments. Build ice faster at higher temperatures. Use significantly less water.



### **Superior Ice Surface**

Precision spray nozzles deliver a pressurized mist of fine droplets for exceptionally accurate control of water distribution at any speed. Less snow pickup and disposal.



### **Digital Console**

Live data for spray volume, ground speed, water flow and application rate scaling, water pressure/ temperature and total water used. Output to USB for reporting.




**Predictive** 

**Maintenance** 

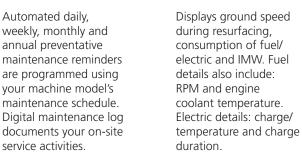


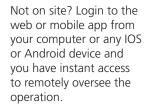
A NEW PARTNER IN RINK
MANAGEMENT. MONITOR
CONSUMPTION AND OPTIMIZE
PERFORMANCE WITH PREDICTIVE
INSIGHT AND RESOURCE
MANAGEMENT.





# Resource Access Anywhere Management










PERFORM A SAFE, QUICK AND EASY INSTALLATION OR REMOVAL PROCESS WITHOUT EVER TOUCHING THE EXPOSED BLADE





# Touch-free Blade Change

Magnetic handles secure the blade for movement from sheath to the Blade Change Assistant and back to the sheath. Operators do not need to make physical contact with the exposed blade.



### **Ease of Operation**

Roll the Blade Change Assistant under conditioner and position/ secure with telescoping handles. Adjustment button and bolt precisely align the unit to further simplify blade installation/ removal.



# **Convenient Bolt Access**

The spring-loaded hex pin system holds the screws in place so the operator can loosen or tighten them from above, eliminating the need to work underneath the conditioner for additional safety and comfort.











				<u> </u>	$\longleftrightarrow$
Specifications	Motor	Fuel Type / Battery	Weight	Depth Control	<b>Cutting Path</b>
EURO EDGER	electric permanent magnet motor	machine mounted	machine mounted	6 mm	356 mm
EZIII EDGER	6.5 hp electric motor @ 36 V	AGM deep-cycle 36 V batteries	113 kg	4.5 mm	356 mm
POWER EDGER	10.5 hp engine	Gas / Propane	Gasoline Model 68 kg Propane Model 90 kg	6 mm	457mm



# **SWEDEN FACTORY SERVICE**

Tailored to needs of each individual arena Zamboni Factory Service brings the Zamboni Customer Service staff of skilled mechanics to your door! Who better to service your Zamboni products than the people who design and build them? Our team has decades of practical experience producing Zamboni equipment and servicing all of our products both over the phone and in the field.

From routine maintenance to comprehensive year-round service: our professional staff has direct access to technical information, drawings and all materials developed by the Zamboni Company to support the maintenance of your equipment. Our service van is fully equipped with the tools of the trade to comprehensively support each onsite visit. Proper and timely maintenance is key to the safe and effective operation of your Zamboni ice resurfacing equipment.

ZAMBONI







**CONTACT US:** 

service@zambonieurope.com

+46 291 206 80

zamboni.com





Österfärnebo, Sweden

sales@zambonieurope.com

+46 291 206 80

zamboni.com